

## **Harbour Shared Path**

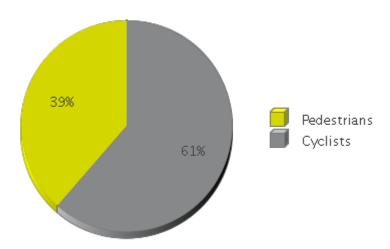
Period Analysed: Wednesday 18 February 2015 to Monday 16 September 2019







	Total Traffic for the Analysed	Daily Average	Busiest Day of the Week	Busiest Month of	Distribution	
	Period	Tiverage	or the week	the Year	IN	OUT
Pedestrians	178,645	107	Sunday	September 17: 4,628	51	49
Cyclists	283,821	171	Sunday	January 19: 8,255	52	48



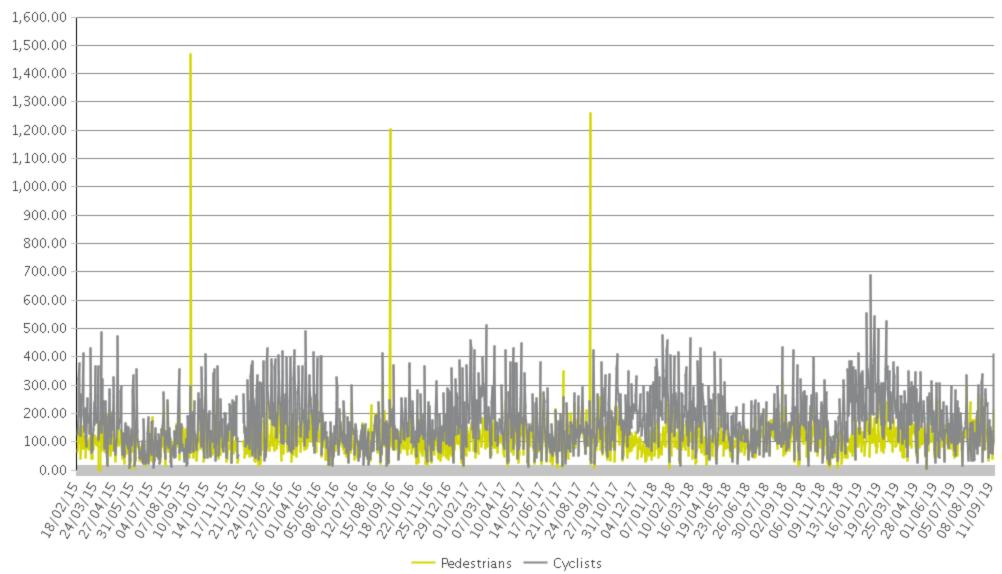
16/09/2019



## **Harbour Shared Path**



Period Analysed: Wednesday 18 February 2015 to Monday 16 September 2019

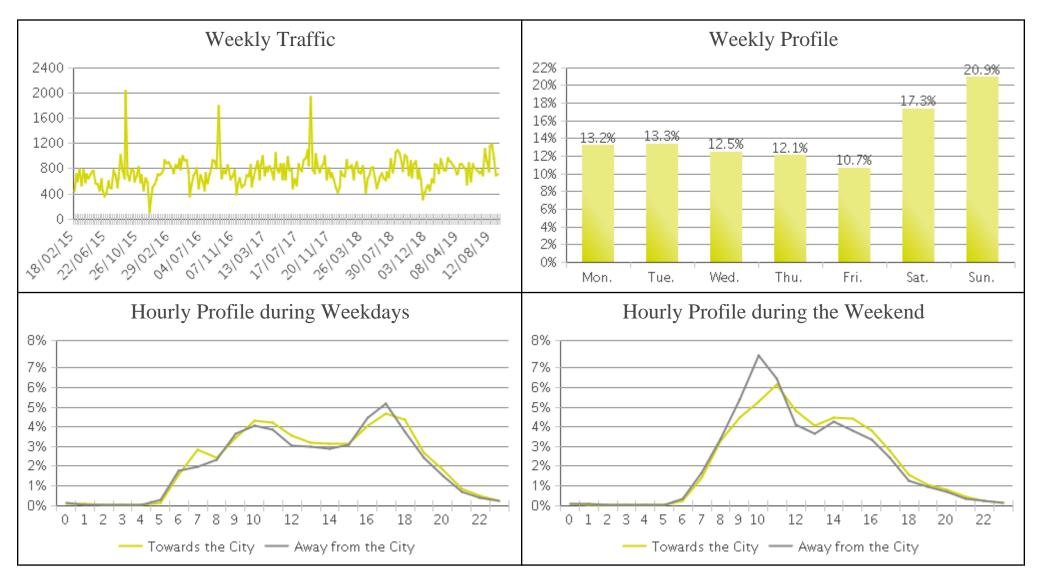




## **Harbour Shared Path (Pedestrians)**



Period Analysed: Wednesday 18 February 2015 to Monday 16 September 2019





## **Harbour Shared Path (Cyclists)**

